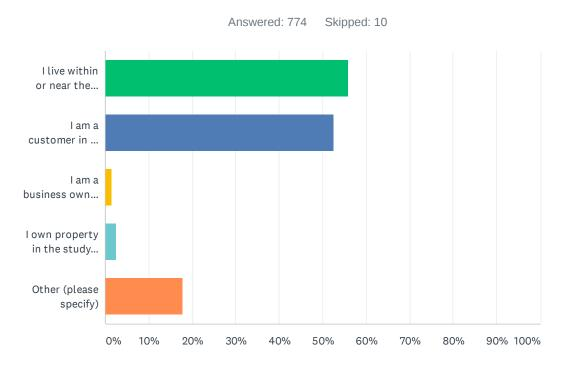
# Q1 Please provide a name, address & email to be entered for a chance to win a gift card! Skip ahead if you're not interested.

Answered: 482 Skipped: 302

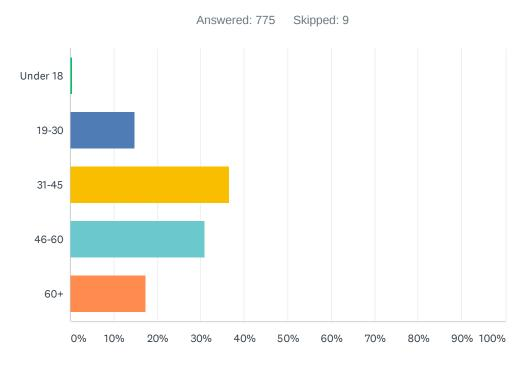
ANSWER CHOICES	RESPONSES	
Name	99.79%	481
Company	0.00%	0
Address	98.13%	473
Address 2	0.00%	0
City/Town	0.00%	0
State/Province	0.00%	0
ZIP/Postal Code	0.00%	0
Country	0.00%	0
Email Address	98.96%	477
Phone Number	0.00%	0

# Q2 What is your relation to the South Commercial Street District? Select all that apply.



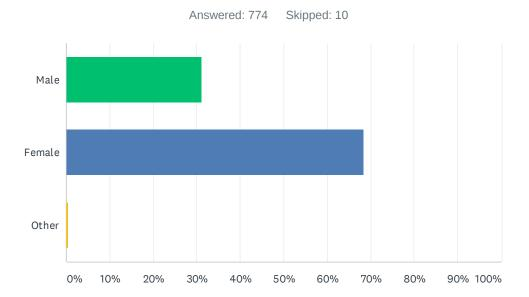
ANSWER CHOICES	RESPONSES	
I live within or near the South Commercial St. District	55.81%	432
I am a customer in the study area	52.45%	406
I am a business owner in the study area	1.42%	11
I own property in the study area	2.45%	19
Other (please specify)	17.70%	137
Total Respondents: 774		

#### Q3 Which age group do you belong to?



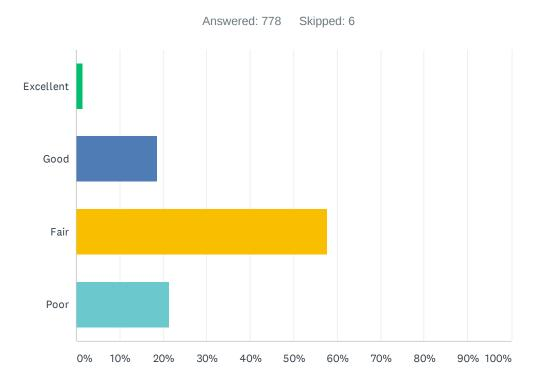
ANSWER CHOICES	RESPONSES	
Under 18	0.39%	3
19-30	14.84%	115
31-45	36.52%	283
46-60	30.97%	240
60+	17.29%	134
TOTAL		775

#### Q4 What is your gender?



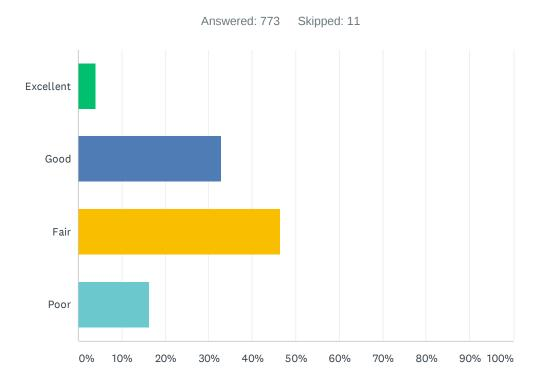
ANSWER CHOICES	RESPONSES	
Male	31.14%	241
Female	68.48%	530
Other	0.39%	3
TOTAL		774

### Q5 How would you rate the overall quality of the South Commercial Street District?



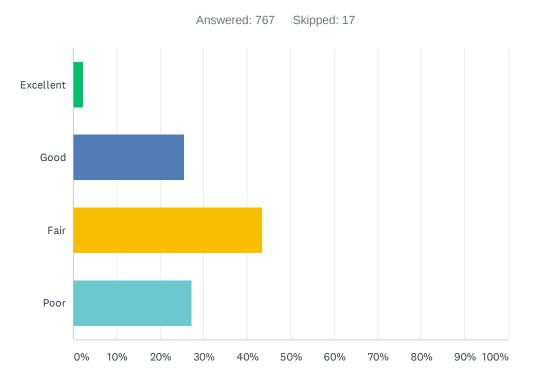
ANSWER CHOICES	RESPONSES	
Excellent	1.54%	12
Good	18.64%	145
Fair	57.84%	450
Poor	21.34%	166
TOTAL		778

### Q6 How would you rate the walk-ability of the South Commercial Corridor?



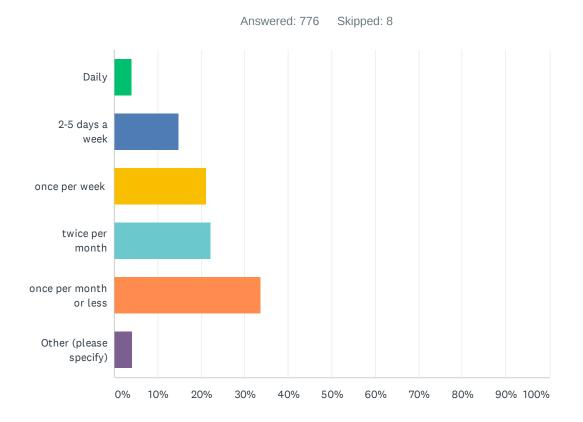
ANSWER CHOICES	RESPONSES	
Excellent	3.88%	30
Good	32.86%	254
Fair	46.44%	359
Poor	16.30%	126
TOTAL		773

#### Q7 How would you rate the bike-ability of South Commercial Street?



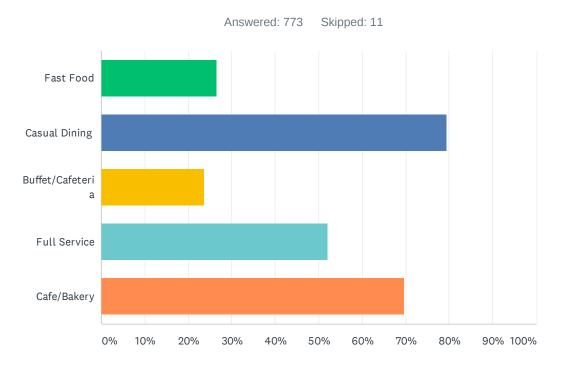
ANSWER CHOICES	RESPONSES	
Excellent	2.22%	17
Good	25.42%	195
Fair	43.55%	334
Poor	27.12%	208
TOTAL		767

#### Q8 How often do you patronize businesses in the South Commercial Street district?



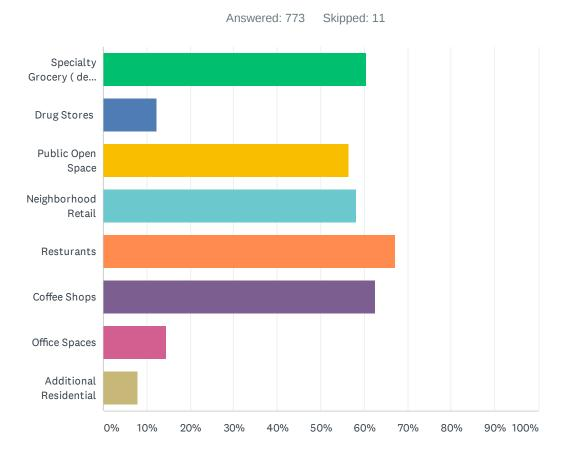
ANSWER CHOICES	RESPONSES	
Daily	3.99%	31
2-5 days a week	14.82%	115
once per week	21.13%	164
twice per month	22.16%	172
once per month or less	33.76%	262
Other (please specify)	4.12%	32
TOTAL		776

# Q9 What type of new restaurants would you support on Commercial Street? Select all that apply.



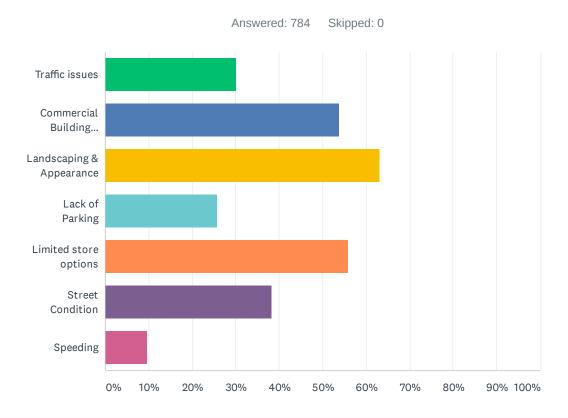
ANSWER CHOICES	RESPONSES	
Fast Food	26.52%	205
Casual Dining	79.56%	615
Buffet/Cafeteria	23.54%	182
Full Service	52.01%	402
Cafe/Bakery	69.73%	539
Total Respondents: 773		

# Q10 What would you like to see in the South Commercial Street district? Select all that apply.



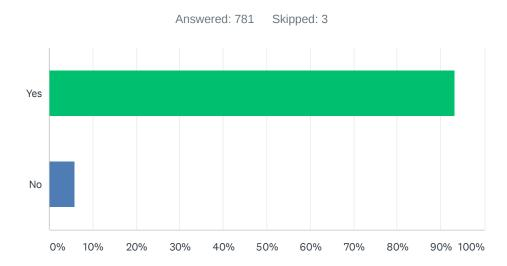
ANSWER CHOICES	RESPONSES	
Specialty Grocery ( deli, bakery, local food )	60.54%	468
Drug Stores	12.42%	96
Public Open Space	56.53%	437
Neighborhood Retail	58.09%	449
Resturants	67.14%	519
Coffee Shops	62.48%	483
Office Spaces	14.36%	111
Additional Residential	8.02%	62
Total Respondents: 773		

#### Q11 What are the most pressing issues in the corridor? Select your top 3 choices!



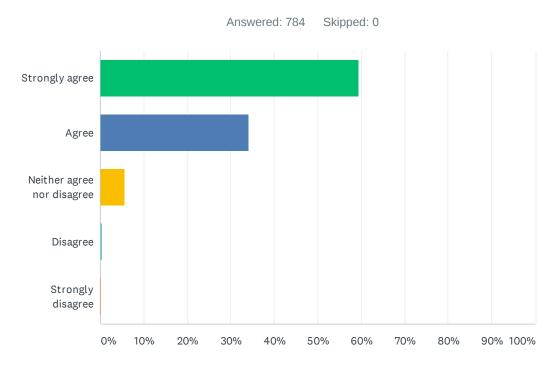
ANSWER CHOICES	RESPONSES	
Traffic issues	30.10%	236
Commercial Building Quality	53.70%	421
Landscaping & Appearance	63.14%	495
Lack of Parking	25.77%	202
Limited store options	55.87%	438
Street Condition	38.27%	300
Speeding	9.69%	76
Total Respondents: 784		

#### Q12 Do you believe that the district can attract future business growth and investment?



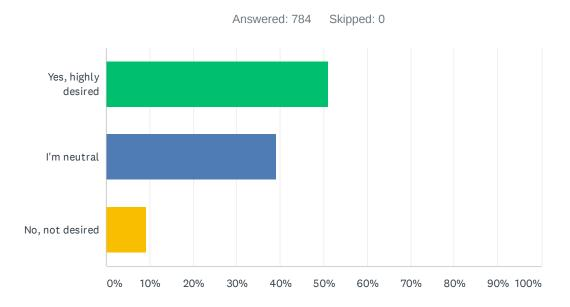
ANSWER CHOICES	RESPONSES	
Yes	93.34%	729
No	5.89%	46
TOTAL		781

# Q13 Do you believe the district could use some focus on the maintenance of properties?



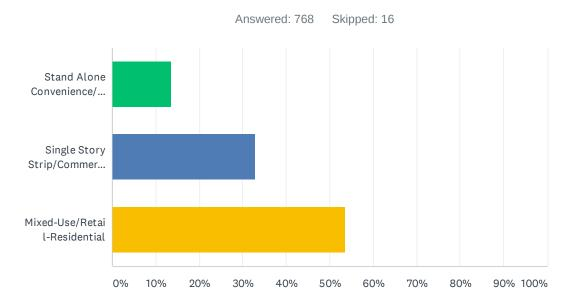
ANSWER CHOICES	RESPONSES
Strongly agree	59.44% 466
Agree	34.06% 267
Neither agree nor disagree	5.74% 45
Disagree	0.38% 3
Strongly disagree	0.26% 2
TOTAL	784

#### Q14 Would a park or green space be a desired amenity on South Commercial Street?



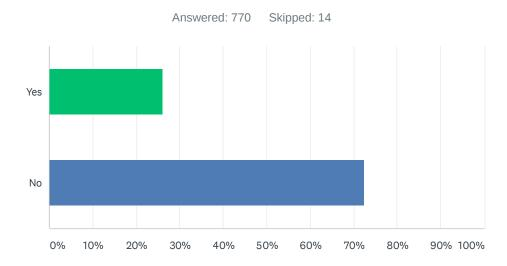
ANSWER CHOICES	RESPONSES	
Yes, highly desired	51.15%	401
I'm neutral	39.16%	307
No, not desired	9.18%	72
TOTAL		784

### Q15 Which would you like to see more of in the South Commercial Street District?



ANSWER CHOICES	RESPONSES	
Stand Alone Convenience/Retail	13.54%	104
Single Story Strip/Commercial	32.94%	253
Mixed-Use/Retail-Residential	53.52%	411
TOTAL		768

# Q16 Would you be interested in helping to improve the area by attending community meetings or working on projects related to commercial revitalization?



ANSWER CHOICES	RESPONSES	
Yes	26.10%	201
No	72.34%	557
TOTAL		770

# Q17 What are your ideas or visions for the improvement of the district? What are you favorite or least favorite things about the district?

Answered: 455 Skipped: 329